

Sample preparation

# Connected chromatography solutions

Sample preparation solutions

# Introduction

# Sample preparation solutions

Save time, improve reproducibility, and extend the lifetime of your High/Ultra High Performance Liquid Chromatography (HPLC/UHPLC) and gas chromatography (GC) columns with our comprehensive range of sample preparation products. Achieve high sensitivity, selectivity, and recovery with advanced solid-phase extraction (SPE) consumables.



#### **SMART Digest kits**

Thermo Scientific™ SMART Digest™ kits are designed for biopharmaceutical applications that require highly reproducible, sensitive and fast analyses of proteins often in high throughput workflows.



#### **SOLA SPE products**

The fritless SPE product range which has been specifically designed for bioanalysis provides greater reproducibility with cleaner, more consistent extracts. Thermo Scientific™ SOLA™ SPE products provide unparalleled performance characteristics compared to conventional SPE, phospholipid removal and protein precipitation methods.



#### **QuEChERS** products

QuEChERS methods offer a convenient and effective approach for extraction and clean-up of pesticide residues in food and other complex matrices. Thermo Scientific™ HyperSep™ Dispersive SPE Clean-Up products contain the proper sorbents for optimum clean-up of analytes extracted using QuEChERS methods.



#### Syringes and syringe filters

Provide cleaner sample extracts by removing interfering materials and fine particles.

# **Section contents**

SMART Digest kits	4
SOLA SPE products	12
HyperSep SPE products	19
SPE manifolds and accessories	43
TurboFlow and online sample preparation products	48
QuEChERS products	50
Automated micro Solid-Phase extraction (µSPE) products	59
Syringes and syringe filters	60

# SMART Digest kits Facilitating perfect digestion

**SMART Digest** and **SMART Digest ImmunoAffinity (IA)** kits are designed for biomarker and bio-therapeutic characterization and quantitation.

The kits provide options for the sample preparation of proteins that are:

- Fast
- Simple
- Highly reproducible
- Sensitive
- · Compatible with automation



# **SMART Digest kits**





#### Additional reading

Learn more at thermofisher.com/smartdigest





**Compendium:**SMART Digest peptide mapping and quantitation



#### **SMART** Digest webinar series

In this webinar series, four new technologies will be demonstrated that dramatically improve upon established mapping workflows and help increase confidence in biopharma peptide mapping.





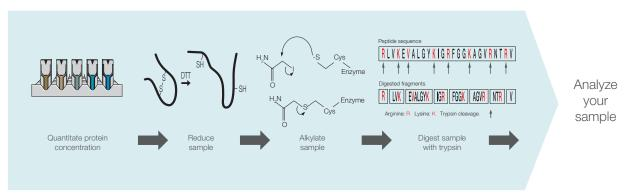
SMART Digest kits improve workflows by quickly and efficiently digesting proteins for characterization and quantitation applications, due to the heat-stable immobilized trypsin design.

#### Simplicity of use

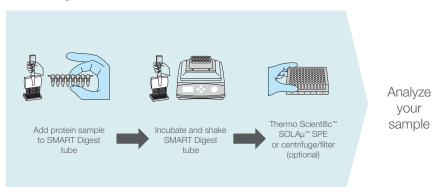
Current sample preparation protocols for the digestion of proteins are multifaceted and laborious. Due to this, errors are far more likely to occur. Therefore, the overall protocol is subject to irreproducibility and significant sample processing time.

The SMART Digest kit overcomes these barriers by providing a simple to implement, integrated process (see the diagram below), which provides high data confidence and significantly increased reproducibility. The entire protocol can be easily automated for high throughput processing.

#### Standard digest kit



#### **SMART Digest kit**







#### **Fast digestion**

The SMART Digest process is not only simple, but significantly reduces the time from sample preparation to analysis. Typically it takes less than 60 minutes, dependent on sample complexity, to achieve full digestion. In the example below, we can see that carbonic anhydrase undergoes complete digestion

Carbonic anhydrase, 29 KDa

in less than 5 minutes, as the intact protein peak at around 41 minutes is no longer present, whilst in later chromatograms, no further peaks appear following longer digestion times. The optimized digestion times of some common proteins are shown in the table adjacent.

# Time course experiment for digestion optimization digest tim omin 10 min

Typical digestion times				
Protein	Digest time (min)			
Insulin	4			
BSA	< 5			
Carbonic anhydrase	< 5			
Lysozyme	< 5			
Аро-В	30			
lgG	45			
lgG in 50 μL plasma*	75			
Ribonuclease A	150			
Thyroglobulin	240			
C-reactive protein	240			

200  $\mu$ L protein solution (100  $\mu$ g/mL) at 70 °C \*IgG in plasma (17.5 mg/mL total protein) at 70 °C

#### **Automation**

Due to their simple workflow, SMART Digest and SMART Digest IA kits are easy to automate with platforms such as the Thermo Scientific™ KingFisher™ Duo Prime purification system.

15.0 17.5 20.0 22.5 25.0 27.5 30.0 32.5 35.0 37.5 40.0 Time (min)



KingFisher Duo Prime purification system



#### **Brochure:**

Your samples, powered by KingFisher instruments. Automated sample preparation for DNA, RNA, protein, or cells.



#### Application note:

High-precision, automated peptide mapping of proteins

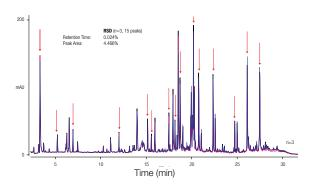




#### Reproducibility of digestion

The SMART Digest kit provides significant improvements in reproducibility over existing protocols, which results in fewer sample failures, higher throughput and the ability to more easily interrogate data.

This allows for reproducible results user-to-user, day-to-day and lab-to-lab. The ultra-violet (UV) chromatogram on the right shows overlays from three separate SMART digestions from the same monoclonal antibody (mAb), conducted by three individual operators, with retention time RSD of 0.024%.

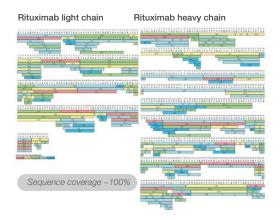


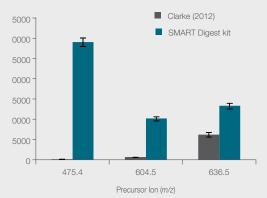
#### Mass spectrometry

Thermo Scientific™ Orbitrap Exploris™ 240 and 480 Mass Spectrometers add superior denatured and native mass spectrometry (MS) intact analysis and subunit top/middle-down analysis capabilities to one of the most powerful benchtop peptide mapping instruments available. When combined with Thermo Scientific™ BioPharma Finder™ Software it provides a complete integrated hardware and software solution for biotherapeutic characterization.

#### Quantitation

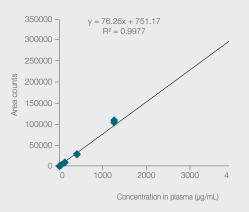
The SMART Digest kit allows confident detection of biomarkers with high sensitivity within a wide dynamic range, as can be seen below with the example of thyroglobulin. Greater sensitivity is achieved in 3.5 hours compared to an in-solution digest protocol taking 20 hours to complete.





Measurement of serum thyroglobulin after tryptic digestion of serum samples.

- SMART Digest kit: 25% plasma, 3.5 h digestion
- In-solution digest: 20% plasma, R/A, 4 + 16 h digestion Clarke et al. (2012), J. Investigative Medicine, 60(8)



Calibration curve for thyroglobulin signature peptide in murine plasma (4–4000  $\mu g/mL$ ).





#### **SMART Digest kits for peptide mapping**

SWANT Digest kits for peptide mapping	
Description	Part number
SMART Digest trypsin kit with collection plate	<u>60109-101</u>
SMART Digest trypsin kit, bulk resin option	<u>60109-101-B</u>
SMART Digest trypsin kit, magnetic bulk resin option	60109-101-MB
SMART Digest trypsin kit with filter/collection plate	<u>60109-102</u>
SMART Digest trypsin kit, bulk resin option with filter/collection plate	<u>60109-102-B</u>
SMART Digest trypsin kit, magnetic bulk resin option with filter/collection plate	60109-102-MB
SMART Digest trypsin kit with SOLAµ/collection plate	<u>60109-103</u>
SMART Digest trypsin kit, bulk resin option with SOLAµ/collection plate	<u>60109-103-B</u>
SMART Digest trypsin kit, magnetic bulk resin option with SOLAµ/collection plate	60109-103-MB
SMART Digest Soluble trypsin kit	<u>60113-101</u>
SMART Digest Chymotrypsin kit with collection plate	<u>60109-104</u>
SMART Digest Chymotrypsin kit, bulk resin option	<u>60109-104-B</u>
SMART Digest Chymotrypsin kit, magnetic bulk resin option	60109-104-MB
SMART Digest Chymotrypsin kit with filter/collection plate	<u>60109-105</u>
SMART Digest Chymotrypsin kit, bulk resin option with filter/collection plate	<u>60109-105-B</u>
SMART Digest Chymotrypsin kit, magnetic bulk resin option with filter/collection plate	60109-105-MB
SMART Digest Chymotrypsin kit with SOLAµ/collection plate	<u>60109-106</u>
SMART Digest Chymotrypsin kit, bulk resin option with SOLAµ/collection plate	<u>60109-106-B</u>
SMART Digest Chymotrypsin kit, magnetic bulk resin option with SOLAµ/collection plate	60109-106-MB
SMART Digest proteinase K kit with collection plate	<u>60109-107</u>
SMART Digest proteinase K kit, bulk resin option	<u>60109-107-B</u>
SMART Digest proteinase K kit, magnetic bulk resin option	60109-107-MB
SMART Digest proteinase K kit with filter/collection plate	<u>60109-108</u>
SMART Digest proteinase K kit, bulk resin option with filter/collection plate	<u>60109-108-B</u>
SMART Digest proteinase K kit, magnetic bulk resin option with filter/collection plate	60109-108-MB
SMART Digest proteinase K kit with SOLAµ/collection plate	<u>60109-109</u>
SMART Digest proteinase K kit, bulk resin option with SOLAµ/collection plate	<u>60109-109-B</u>
SMART Digest proteinase K kit, magnetic bulk resin option with SOLAµ/collection plate	60109-109-MB
SMART Digest Pepsin kit with collection plate	60109-110
SMART Digest Pepsin kit, bulk resin (no collection plate)	<u>60109-110-B</u>
SMART Digest Pepsin kit with magnetic bead, bulk option (no collection plate)	60109-110-MB
SMART Digest Pepsin kit with filter and collection plate	60109-111
SMART Digest Pepsin kit with SOLAµ collection plate	60109-112

#### **SMART Digest low pH kits for MAM**

Description	Part number
SMART Digest low pH kit trypsin	60109-101-LPH
SMART Digest low pH kit trypsin magnetic beads	60109-101-MB-LPH
SMART Digest kit Chymotrypsin magnetic bulk low pH buffer	60109-104-MB-LPH
SMART Digest low pH kit trypsin magnetic beads	60109-101-MB-LPH
SMART Digest kit Chymotrypsin magnetic bulk low pH buffer	60109-104-MB-LPH



# **SMART Digest ImmunoAffinity kits**



#### Additional reading

Learn more at thermofisher.com/smartdigest



#### A step change in protein affinity capture and digestion

SMART Digest and SMART Digest IA kits provide a significant change in protein sample preparation, by delivering workflows that are:

- · Significantly faster
- Easier to use
- Highly reproducible
- Sensitive
- Compatible with automation

SMART Digest IA kits have all the advantages previously outlined for fast, easy and reproducible protein digestion for quantitation and characterization applications with the added advantage of combining an immunocapture and digestion process into a single well.

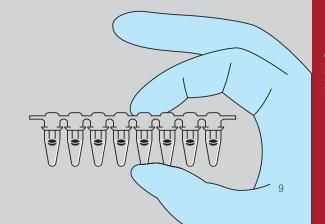
This has significant benefits for quantitation studies where immunoaffinity capture is typically employed to increase sensitivity by purifying low-level proteins from complex biological matrices. This step is then followed by protein digestion.

SMART Digest IA kits achieve this due to their unique design where the immunoaffinity moiety (either streptavidin, protein A or protein G) and heat activated thermally stable trypsin are co-immobilized onto a single bead. Following the binding of a capture reagent to the bead, and enrichment of the target, the enzyme is activated at elevated temperatures for accelerated digestion under protein denaturing conditions. The resulting workflow is as easy as enrich, wash and digest. Magnetic and non-magnetic versions of the beads are available.



#### Brochure:

Protein digestion for peptide mapping and quantitation





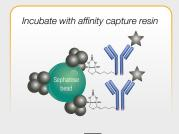
#### How does the SMART Digest IA kit work?

Conventional protein enrichment and digestion

Expose biotinylated capture antibody to biological sample

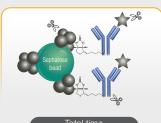
Protein enrichment and digestion using the SMART Digest IA kit







Conventional tryptic digest Reduction, TCEP: 60 °C, 30–60 min Alkylation, IAA: RT, 30 min Quenching, ACC: RT, 15 min Digestion: 37 °C, 12–16 h

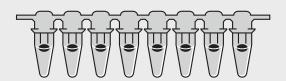


Total time 15–24 hours



Digestion with SMART Digest IA resin 70 °C, 1 h





# SMART Digest ImmunoAffinity kits Continued



#### SMART Digest IA and bulk fractionation kits for peptide quantitation

Description	Part number
SMART Digest IA kit, streptavidin non-magnetic	<u>60110-101</u>
SMART Digest IA kit, streptavidin non-magnetic with SOLAµ SPE and collection plate	<u>60110-102</u>
SMART Digest IA kit, streptavidin magnetic with SOLAµ SPE and collection plate	<u>60110-103</u>
SMART Digest IA kit, streptavidin magnetic	<u>60110-104</u>
SMART Digest IA kit, protein A non-magnetic	<u>60111-101</u>
SMART Digest IA kit, protein A non-magnetic with SOLAµ SPE and collection plate	<u>60111-102</u>
SMART Digest IA kit, protein A magnetic with SOLAµ SPE and collection plate	<u>60111-103</u>
SMART Digest IA kit, protein A magnetic	<u>60111-104</u>
SMART Digest IA kit, protein G non-magnetic	<u>60112-101</u>
SMART Digest IA kit, protein G non-magnetic with SOLAµ SPE and collection plate	60112-102
SMART Digest IA kit, protein G magnetic with SOLAµ SPE and collection plate	<u>60112-103</u>
SMART Digest IA kit, protein G magnetic	60112-104
SMART Digest bulk protein A fractionation kit, non-magnetic, soluble trypsin	<u>60114-101</u>
SMART Digest bulk protein A fractionation kit, non-magnetic, with SOLAµ collection plate, soluble trypsin	60114-102
SMART Digest bulk protein A fractionation kit, magnetic, with SOLAµ collection plate, soluble trypsin	<u>60114-103</u>
SMART Digest bulk protein A fractionation kit, magnetic, soluble trypsin	<u>60114-104</u>
SMART Digest bulk protein A fractionation kit, magnetic, standalone	<u>60116-101</u>
SMART Digest bulk fractionation kit, protein G, non-magnetic, soluble trypsin	<u>60115-101</u>
SMART Digest bulk fractionation kit, protein G, non-magnetic, with SOLAµ collection plate, soluble trypsin	60115-102
SMART Digest bulk fractionation kit, protein G, magnetic, with SOLAµ collection plate, soluble trypsin	60115-103
SMART Digest bulk fractionation kit, protein G, magnetic, soluble trypsin	<u>60115-104</u>
SMART Digest bulk fractionation kit, protein G, magnetic, standalone	<u>60117-101</u>
SMART Digest bulk fractionation kit, streptavidin, magnetic, without soluble trypsin	<u>60118-101</u>
SMART Digest bulk fractionation kit, streptavidin, magnetic, SOLAµ collection plate, with soluble trypsin	60119-103
SMART Digest bulk fractionation kit, streptavidin, magnetic, with soluble trypsin	60119-104

#### **Complimentary products**

Description	Part number
Thermo Scientific™ HyperSep™ vacuum manifold for HyperSep 96-well plates	60103-351
Thermo Scientific™ HyperSep™ glass block vacuum manifold pump, North American version	60104-243
Thermo Scientific™ HyperSep™ glass block vacuum manifold pump, European version	60104-241
Thermo Scientific™ SOLAµ™ HRP SPE plate	60209-001
KingFisher Duo Prime purification system	<u>5400110</u>
Thermo Scientific™ KingFisher™ Flex purification system	5400630

# **SOLA SPE products**

# Delivering consistent excellence for bioanalysis

**SOLA SPE products** are designed for bioanalytical and clinical research analysts who are tasked with providing high quality analytical results from complex biological samples in a high throughput environment, while complying with strict legislation. These demands are compounded by the continued push to higher efficacy drugs and long acting formulations which continue to drive sensitivity requirements to lower levels to enable accurate quantification.

In order to meet these demands, bioanalytical methods must provide:

- Robustness low analytical failure rates
- Ability to process low sample volumes
- High sensitivity
- High reproducibility
- · Ease-of-use
- High throughput processing
- · Efficient and fast processes



## **SOLA SPE products**

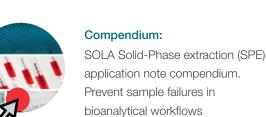




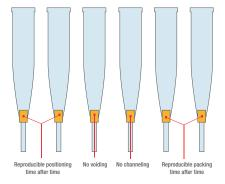
#### Additional reading

Learn more at thermofisher.com/solaspe









SOLA and SOLAµ SPE fritless design limiting issues associated with conventional SPE formats



Flyers and posters: SOLA SPE method development flyers and posters



**Brochure:** 

Consistent excellence for bioanalysis. SOLA Solid-Phase extraction products





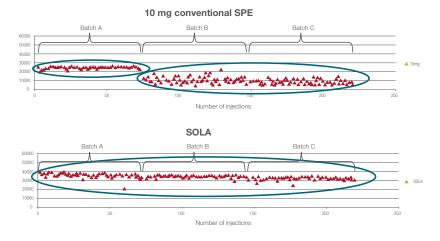


#### Unique and innovative technology

The SOLA SPE range is designed to meet these demands with the unique and innovative fritless SPE technology, which eliminates the issues with traditional loose-packed SPE formats. The combination of the support material and active media components into a solid, uniform sorbent bed delivers stable and controllable flow-through characteristics and provides an added advantage

when dealing with viscous biological samples – it reduces blocking and enables high throughput processing.

The manufacturing process also allows for high levels of reproducibility, not only from cartridge-to-cartridge or well-to-well but also batch-to-batch.

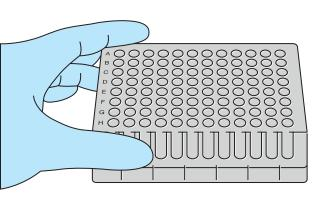


Batch-to-batch reproducibility of SOLA product compared to a conventional SPE product

SOLA 10 mg SPE products are the flexible, go-to option for many applications, while SOLA 30 mg has increased loading capacities to handle large volumes of sample at low concentrations.

The SOLA $\mu$  SPE range has the added benefit of being able to provide:

- Up to a 20 fold increase in sensitivity
- · Ability to process samples restricted in volume
- · Increased workflow efficiency and sample integrity







#### Increase your MS sensitivity

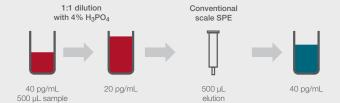
Sensitivity can be increased by loading a large volume of sample and eluting in a low volume.

In the following example, 500  $\mu L$  of human plasma was loaded onto the SOLA $\mu$  plate for the analysis of

niflumic acid. The compound was eluted in 25  $\mu$ L, delivering up to 20 times increase in concentration whilst maintaining excellent precision.

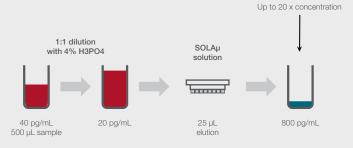
#### The problem:

Improvement in assay sensitivity required

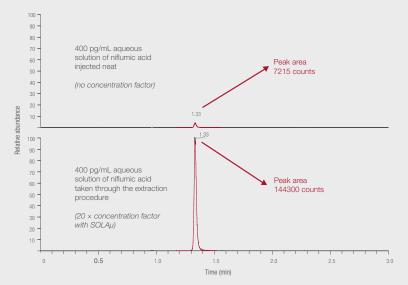


#### The SOLAµ product solution:

Delivers up to 20 times increase in concentration of sample without changes to workflow



	Precision data for niflumic acid peak area ratio (%RSD) n = 18	Recovery of niflumic acid (%)	Matrix effects (%)
QC low (0.4 ng/mL)	1.31	89.9	8.63
QC high (30 ng/mL)	1.06	94.0	3.21



Batch to batch reproducibility of SOLA compared to a conventional SPE product

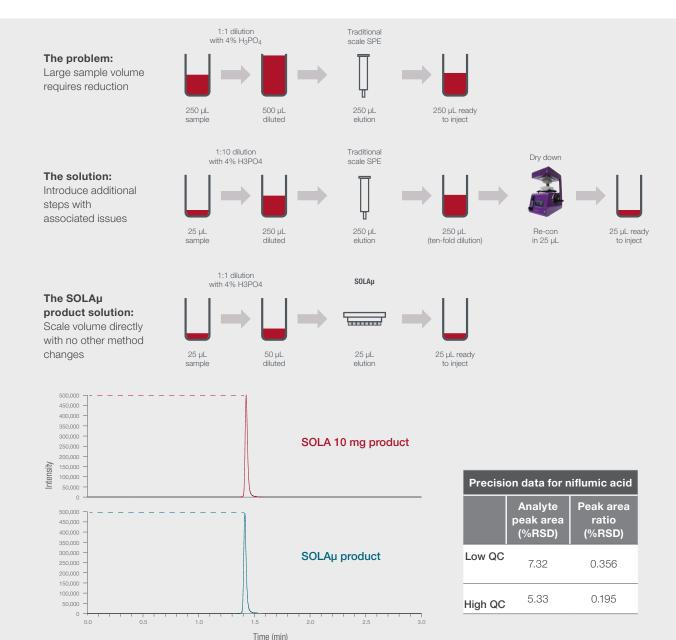




#### Sample limited assays

SOLAµ allows you to directly scale down the volumes used in analytical methods, allowing for a reduction in sample usage and eliminating issues caused by evaporation, without compromising the sensitivity of your assay. This is also an important consideration when sample volumes are limited.

The following example shows that by loading 25  $\mu$ L of niflumic acid sample onto the SOLA $\mu$  plate and eluting in a total volume of 25  $\mu$ L, a ten-fold decrease in sample volume was achieved when compared to a traditional scale higher bed weight product. Equivalent method performance and high levels of reproducibility provided by SOLA technology were still maintained.



Equivalent peak response achieved for niflumic acid with SOLA $\mu$  using 25  $\mu$ L of sample compared with 250  $\mu$ L of sample with a 10 mg SOLA SPE product





#### Increased workflow efficiency

With traditional SPE the eluted sample is typically dried down to increase the concentration of the sample and thus improve the sensitivity. This can cause an issue for certain compound types which can be lost during this step, resulting in reduced sensitivity.

SOLAµ products allow the sample to be extracted without the need for dry down and reconstitution. Not only does this maximize recovery of the analytes,

it also improves workflow efficiency and increases productivity.

In the case of extraction of ibuprofen, a four-fold pre-concentration was achieved without the need for dry down by loading 200  $\mu L$  of sample onto the SOLA $\mu$  plate and eluting in a total of 50  $\mu L$ . The results demonstrate that even with this low elution volume, excellent reproducibility was achieved.

#### The problem:

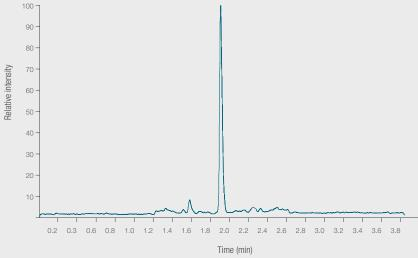
Workflow requires dry down to achieve sensitivity



## The SOLAµ product solution:

Low elution volume allows removal of dry down





	Ibuprofen (%RSD) n=18	Ibuprofen recovery (%)
Low QC (25 ng/mL)	4.00	90
High QC (750 ng/mL)	1.70	95

Peak response for ibuprofen

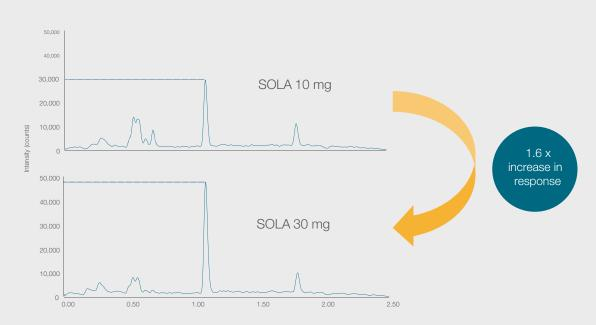




# Method scaling for SOLA 30 mg: concentrating large sample volumes to achieve low quantitation limits

Another simple way to increase the sensitivity of your assay from the very beginning of the workflow is to increase your sample loading volumes during SPE. Using larger sample volumes means more analyte is available to be retained by the SPE sorbent, and this in turn can boost the analyte signal response during later analysis. Boosts in signal response are particularly useful when trying to quantify low concentrations, and by combining large sample volumes with lower elution volumes, the final sample can be even more concentrated.

In order to increase loading volumes, an SPE bed weight with a high loading capacity should be used. SOLA 30 mg products are ideal for this purpose, as they have higher loading capacities than the equivalently sized silica-based products. They can be used for large sample volumes with low concentrations of analytes, as is often the case with many urine analyses. Additionally, high bed weight, polymeric SPE devices such as SOLA 30 mg are ideal compounds that are difficult to retain with smaller bed weights or when experiencing analyte breakthrough.



The high loading capacity of SOLA HRP 30 mg improves signal response when compared to smaller bed weights. The chromatograms above show an improved signal response of OH-Vit D $_{\rm 3}$  (150 ng/mL) when using SOLA HRP 30 mg to load 1 mL spiked human plasma compared to a 10 mg sorbent.





#### **SOLA SPE** cartridges

Description	HRP	SCX	SAX	WCX	WAX
10 mg/1 mL (100/pk)	<u>60109-001</u>	60109-002	60109-003	60109-004	60109-005
30 mg/3 mL (50/pk)	60409-001	60409-002	60409-003	60409-004	60409-005

#### **SOLA SPE 96-well plates**

Description	HRP	SCX	SAX	wcx	WAX
2 mg/1 mL (SOLAµ format) (1/pk)	60209-001	60209-002	60209-003	60209-004	60209-005
10 mg/2 mL (1/pk)	60309-001	60309-002	60309-003	60309-004	60309-005
30 mg/2 mL (1/pk)	60509-001	60509-002	60509-003	60509-004	60509-005

#### **Complementary products**

Description	Part number
HyperSep vacuum manifold for HyperSep 96-well plates	60103-351
HyperSep glass block vacuum manifold pump, North American version	60104-243
HyperSep glass block vacuum manifold pump, European version	60104-241



# HyperSep SPE products

# Removing uncertainty by applying science to SPE

A diverse range of polymer- and silica-based SPE phases with a large variety of chemistries to suit any application area.



# HyperSep SLE cartridges and plates





Compendium:
Removing uncertainty by applying science to SPE

#### HyperSep SLE cartridges and plates



#### Comments

Solid supported liquid/liquid extraction (SLE) is a fast and effective sample preparation technique that provides considerable benefits over liquid-liquid extraction (LLE) protocols for removal of phospholipids from biological samples. SLE offers the following advantages:

Greater reproducibility and recoveries compared to LLE techniques

- · Prevents emulsification often associated with LLE
- Reduces solvent requirements compared to LLE
- · Can be completely automated unlike LLE
- Improves cleanliness of sample extract compared to protein precipitation techniques
- Improves sensitivity compared to protein precipitation techniques

Learn more at thermofisher.com/hypersep





# HyperSep SLE cartridges and plates Continued



#### HyperSep SLE cartridges

Special treated diatomite SLE	Bed weight (mg)	Column volume (mL)	Quantity (pack)	Part number
	200	0	50 —	60109-200-3-7
	500	- 3	50 —	60109-500-3-7
	500	- 6	00	60109-500-6-7
pH 7	1,000	- 0	30 —	60109-1000-6-7
	2,000	12	20	60109-2000-12-7
	4,000	25	15	60109-4000-25-7
	20,000	60	10	60109-20000-60-7
	200	- 3	FO	60109-200-3-9
	500	- 3	50 —	60109-500-3-9
	500	30 —	60109-500-6-9	
pH 9	1,000	- 6	30 -	60109-1000-6-9
	2,000	12	20	60109-2000-12-9
	4,000	25	15	60109-4000-25-9
	20,000	60	10	60109-20000-60-9
HyperSep SLE 96-v	vell plates			
	200	_	_	60109-200-2-7W
pH 7	300	_	_	60109-300-2-7W
ρι ι τ	400	_	_	60109-400-2-7W
	500	2	1	60109-500-2-7W
	200	_	_	60109-200-2-9W
рН 9	400			60109-400-2-9W
	500			60109-500-2-9W





# HyperSep SLE cartridges and plates

#### HyperSep protein precipitation plates



#### Comments

Provides a quick and effective approach for removal of proteins from biological compounds using the protein crash technique. In combination with SPE and SLE, the protein precipitation late offers a comprehensive range of options for sample preparation of biological based compounds. The 96-well plate format provides a high throughput functionality which lends itself to full automation.

- Dual frit design
- Hydrophobic/oleophobic frits to enable only precipitation of proteins
- · Pore size optimized for ideal flow rate
- Specially selected polypropylene for low extractables

Learn more at thermofisher.com/hypersep





#### HyperSep protein precipitation plates

Description	Quantity	Part number
Protein precipitation plate	1 each	60304-201





Compendium:

Removing uncertainty by applying science to SPE



# Microscale SPE plates and tips

#### HyperSep lab plates plates



#### Comments

For the purification and sample preparation of proteins, DNA, RNA, and other biomolecules

- Sample concentration of small-scale samples
- Available in a range of chromatographic materials
- 96-well plate format with media embedded at the bottom of the plate
- Can be processed manually or by using a liquid-handling robot
- Not suitable for use with a vacuum

#### **Applications**

- Tissue culture and separation of products
- Sample concentration
- Sample clean-up
- Collection of sample after chromatography

Learn more at thermofisher.com/hypersep



#### HyperSep lab plates

11)poroop lab platoo			
Description	Quantity (pack)	Polystyrene	Polypropylene
C18	_	60110-201	60110-301
Zirconium dioxide	- 5 -	60110-206	_
Titanium dioxide		60110-207	60110-307
SAX		60110-209	





# Microscale SPE plates and tips

Continued

#### HyperSep filter plates



#### Comments

For effective clean-up of small-scale samples

- 96-well plate for the purification and separation of proteins, peptides, DNA, RNA, and other biomolecules
- Clean up of microgram-level samples
- Available in a range of chromatographic materials
- Can be used under vacuum

Learn more at thermofisher.com/hypersep



#### HyperSep filter plates

Description	Quantity (pack)	5-7 μL bed volume	40 μL bed volume
C18		60110-401	60110-501
C8		_	60110-502
C4		_	60110-503
Hypercarb	_	_	60110-504
Hypercarb and C18 (mixed-mode)	1	_	60110-505
Zirconium dioxide	_	60110-406	_
Titanium dioxide		60110-407	_
SCX		_	60110-508
SAX		_	60110-509



#### HyperSep tip microscale SPE extraction tips



#### Comments

Revolutionary micropipette tip for sample preparation

- Faster sample preparation with minimal sample loss
- Patented micropipette tip in which the chromatographic material is directly attached to its inner surface
- No contamination from the supporting matrix
- Separation in volumes as low as 100 nL
- Applications include mass spectrometry, desalting, protein purification, and electrophoresis

Learn more at thermofisher.com/hypersep





#### HyperSep tip microscale SPE extraction tips

Description	Quantity (pack)	1-10 μL capacity	10-200 μL capacity
BioBasic 18		60109-201	60109-209
BioBasic 8	_	60109-202	60109-210
BioBasic 4		60109-203	60109-211
Hypercarb	_	60109-204	60109-212
Hypercarb and C18 (mixed-mode)	96	60109-205	60109-213
HILIC	_	60109-206	60109-214
Trypsin		60109-207	60109-215
Titanium dioxide		60109-208	60109-216
Zirconium dioxide		60109-217	60109-218





# Microscale SPE plates and tips

Continued

#### HyperSep SpinTip microscale SPE extraction tips



#### Comments

Revolutionary micropipette tip for sample preparation

- Pipette tips with a 1 to 2 μm wide slit at the bottom that permits the liquid to pass through but retains the chromatographic material (20 to 30 μm)
- Faster sample preparation with minimal sample loss
- No contamination from the supporting matrix
- Separation in volumes as low as 100 nL

Learn more at thermofisher.com/hypersep





#### HyperSep SpinTip microscale SPE extraction tips

Description	Quantity (pack)	1-10 μL capacity	10-200 μL capacity
C18		60109-401	60109-412
C8		60109-402	60109-413
C4		60109-403	60109-414
Hypercarb		60109-404	60109-415
Hypercarb and C18 (mixed-mode)		60109-405	60109-416
HILIC	- 96	60109-406	60109-417
Trypsin	90 —	60109-407	60109-418
POROS Weak Anion Exchanger		60109-408	60109-419
POROS Strong Anion Exchanger		60109-409	60109-420
POROS Strong Cation Exchanger		60109-410	60109-421
Titanium dioxide		60109-411	60109-422
Zirconium dioxide		60109-424	60109-425





## HyperSep SPE cartridges and plates

#### HyperSep Retain SPE cartridges and plates



#### Comments

Versatile polymeric materials for retention of polar, non-polar, basic, and acidic drugs

- Exceptional recoveries for polar and non-polar analytes
- High and consistent recoveries
- High capacity, high purity, highly porous polystyrene DVB material modified with functional groups
  - PEP (Urea for polar and non-polar analytes)
  - CX (Mixed-mode sulfonic acid for basic analytes)
  - AX (Mixed-mode quaternary amine for acidic analytes)
- Fast and easy sample preparation and method development
- pH stable 0 to 14

#### Retain PEP applications

- · Drugs and metabolites in biological fluids
- Peptides in serum, plasma or biological fluids
- Environmental samples

#### Retain CX applications

• Analysis of a wide range of drugs of abuse including basic and neutral drugs

#### Retain AX applications

• Analysis of THC and its metabolites

Learn more at thermofisher.com/hypersep





Compendium:

Removing uncertainty by applying science to SPE



# HyperSep SPE cartridges and plates Continued



#### HyperSep Retain PEP/CX/AX SPE cartridges

30 -	1				Retain AX	
	1	100	60107-201	60107-301	60107-401	
30	3	50 —	60107-202	60107-302	60107-402	
60 -	3	50 —	60107-203	60107-303	60107-403	
00	6	30	60107-208	60107-308	60107-408	
100	3	50	60107-217	_	60107-417	
150	6	30	60107-211	60107-311	60107-411	
200 -	3	50	<u>60107-204</u>	60107-304	<u>60107-404</u>	
200	6	30	60107-212	60107-314	60107-412	
	3	50	<u>60107-205</u>	60107-305	<u>60107-405</u>	
500	6	30	60107-206	60107-306	60107-406	
-	15	00	_	_	60107-419	
1,000	25	20 —	60107-215	<u>60107-315</u>	60107-415	
1,000	6	30	60107-218	_	_	
2,000	25	20	60107-214	60107-312	60107-414	
HyperSep Reta	in PEP/CX/AX 9	6 fixed well	plates			
30	1	1 —	60306-207	60306-303	60306-403	
60	I	1	60306-208	60306-304	60306-404	
HyperSep Retain PEP/CX/AX 96 removable well plate						
30	1	1	60303-207	60303-307	60303-407	



#### HyperSep Hypercarb SPE cartridges and plates



#### Comments

Unique material for retention of highly polar compounds

- HyperSep and Hypercarb™ SPE contains flat,100% porous graphitic carbon (PGC) with selectivity for structurally similar compounds, offering separation of compounds with simple solvents
- pH stable 0 to 14
- High batch-to-batch reproducibility
- Strong retention properties allow use of low bed weights for concentrated extracts
- Interaction mechanism with polar molecules

#### **Applications**

- Provides total pH stability retention and separation of highly polar species especially in environmental samples
- Ideal for problem analytes in SPE applications

Learn more at thermofisher.com/hypersep





#### HyperSep Hypercarb SPE cartridges

Bed weight (mg)	Column volume (mL)	Quantity (pack)	Part number
25		50	60106-304
50	1	50	60106-303
100		30	60106-302
200	3	30	60106-301
500	- 6 -	20	60106-402
1,000		10	60106-403
2,000	15		60106-404
HyperSep Hypercarb 96 remova	able well plates		
10			<u>60302-606</u>
25	- 1 -	1	60302-607
50			60302-608



# HyperSep SPE cartridges and plates

## HyperSep C18 SPE cartridges and plates



#### Comments

Features a highly retentive alkyl-bonded phase for extraction of non-polar to moderately polar compounds

#### **Applications**

- Retentive for non-polar compounds
- Retains most organic analytes from aqueous matrices

Learn more at thermofisher.com/hypersep





#### HyperSep C18 SPE cartridges

Bed weight (mg)	Column volume (mL)	Quantity (pack)	Part number
25			60108-376
50	1	100	60108-390
100		_	60108-302
100			60108-765
200	3	50	60108-303
500		_	60108-304
	6	30	60108-305
	10	50	60108-786
1,000	6	30	60108-301
	15		60108-776
0.000	15	20 -	60108-701
2,000			60108-780
5,000	<del></del> 25	_	60108-702
10,000	75	10	60108-703
rSep C18 96 fixed/r	emovable well plates		
10		_	60300-425
25		-	60300-426
50 100	1	1 -	60300-427
		-	60300-428

## HyperSep C8 SPE cartridges and plates



#### Comments

Less retentive alternative to C18 for polar and non-polar compounds

#### **Applications**

- Drugs and their metabolites in biological samples
- Peptides in biological samples

Learn more at thermofisher.com/hypersep





#### HyperSep C8 SPE cartridges

	Bed weight (mg)	Column volume (mL)	Quantity (pack)	Part number
	50	4	100	60108-391
	100	I	100	60108-392
	200	3	50	60108-393
	500	3	50 ——	60108-309
	500 —	6	00	60108-394
	1,000	O	30 -	60108-427
_	2,000	15	- 20 -	60108-704
	5,000	25	- 20 -	60108-705
_	10,000	75	10	60108-706

#### HyperSep C8 96 fixed/removable well plates

Bed weight (mg)	Well volume (mL)	Fixed part number	Removable part number
10		60307-211	60300-445
25		60307-212	60300-446
50	1	60307-213	60300-447
100		_	60300-448





# HyperSep SPE cartridges and plates

Continued

#### HyperSep Silica SPE cartridges and plates



#### Comments

A polar sorbent primarily used to retain analytes in non-polar matrices

#### **Applications**

- Extraction of polar compounds including aldehydes, amines, drugs, pesticides and herbicides
- Extraction of carotenoids, fat-soluble vitamins, aflatoxins in food matrices
- Extraction of fatty acids and phospholipids

Learn more at thermofisher.com/hypersep





#### HyperSep Silica SPE cartridges

yperSep Silica Si	L cartifuges			
Bed weight (mg)	Column volu	me (mL)	Quantity	Part number
50			100 pools	60108-409
100	–		100 pack	60108-317
200	0		50 made	60108-410
	- 3		50 pack	60108-315
500	6		30 pack	60108-411
	10		50 pack	60108-793
1,000	6		30 pack	60108-426
2,000	15			60108-710
5,000	–		20 pack	60108-711
10.000				60108-853
10,000	75			60108-712
50,000	150		10 pack	60108-850
20,000	75			60108-851
70,000	150		10 pack	60108-852
yperSep Silica 96	fixed/removable w	vell plates		
Bed weight (mg)	Well volume (mL)	Quantity	Fixed part number	Removable part number
10			60307-231	60300-485
25		1 each -	60307-232	60300-486
50	1	i eacii =	60307-233	60300-487
100			60307-234	60300-488

## HyperSep Acid Wash Silica SPE cartridges and plates



#### Comments

A hydrophilic sorbent for extraction of polar compounds

#### **Applications**

- Extraction of polar compounds from ground, waste and drinking water
- Extraction of polar compounds from food and beverages

Learn more at thermofisher.com/hypersep



#### HyperSep Acid Wash Silica SPE cartridges

Bed weight (mg)	Column volume (mL)	Quantity (pack)	Part number
50	1	100	60108-901
100	ı	100	60108-902
100 —	10		60108-903
000	3		60108-904
200 —	10	— 50	60108-905
	3		60108-906
500	6	30	60108-907
_	10	50	60108-908
1,000	6	30	60108-909
2,000	15	20	60108-910
5,000	25	20	60108-911
10,000	75	10	60108-912

#### HyperSep Acid Wash Silica 96 fixed/removable well plates

Bed weight (mg)	Well volume (mL)	Quantity	Fixed part number	Removable part number
10	— — 1 —	1 each -	60307-321	60300-831
25			60307-322	60300-832
50			60307-323	60300-833
100			60307-324	60300-834



# HyperSep SPE cartridges and plates Continued

## HyperSep Phenyl SPE cartridges and plates



#### Comments

Offers alternative selectivity for retention of basic compounds

#### **Applications**

- Extraction of aromatic compounds
- Extraction of basic analytes

Learn more at thermofisher.com/hypersep





#### HyperSep Phenyl SPE cartridges

Bed weight (mg)	Column volume (mL)	Quantity (pack)	Part number
50	1	100 -	60108-516
100	I		60108-386
200	3	50 -	60108-387
500 —			60108-388
	_	30 -	60108-389
1,000	6		
2,000	15	– 20 ·	60108-707
5,000	25		60108-708
10,000	75	10	60108-709



#### HyperSep Diol SPE cartridges and plates



#### Comments

Ideal for the extraction of polar compounds

#### **Applications**

- Normal phase extraction of polar compounds
- Purification of polar compounds

Learn more at thermofisher.com/hypersep





#### HyperSep Diol SPE cartridges

	Bed weight (mg)	Column volume (mL)	Quantity (pack)	Part number
50	4	100	60108-571	
	100	I	1 100	60108-572
	200	3	50	60108-573
	500 -			60108-574
		6	30	60108-575
	1,000	0		60108-576
	2,000	15	20	60108-755
	5,000	25	- 20	60108-756
	10,000	75	10	60108-757

#### HyperSep Diol 96 fixed/removable well plates **Fixed** Removable Bed weight (mg) Well volume (mL) Quantity part number part number 10 60307-311 60300-630 60307-312 25 60300-631 1 each 50 60300-632 100 60300-633





# HyperSep SPE cartridges and plates

#### HyperSep Verify CX SPE cartridges and plates



#### Comments

Mixed-mode SPE features non-polar and ionic characteristics for improved analysis of drugs of abuse

#### **Applications**

 Analysis of a wide range of drugs of abuse from biological matrices, including basic and neutral drugs

Learn more at thermofisher.com/hypersep





#### HyperSep Verify CX SPE cartridges

Bed weight (mg)	Column volume (mL)	Quantity (pack)	Part number
50	4	400	60108-741
	1	100 -	60108-719
130	10		60108-769
200	3		60108-777
	6		60108-722
	10	- 50 -	60108-742
300	3		60108-720
500			60108-721
500 -	6	30 -	60108-723
1,000			60108-724

#### HyperSep Verify CX 96 fixed/removable well plates

Bed weight (mg)	Well volume (mL)	Quantity	Fixed part number
25			60307-262
50	1	1 each	60307-263
100			60307-264

#### HyperSep Verify AX SPE cartridges and plates



#### Comments

Mixed-mode SPE features non-polar and ionic characteristics for improved analysis of acidic drugs and metabolites

#### **Applications**

• Analysis of acidic and neutral drug e.g. THC and its metabolites

Learn more at thermofisher.com/hypersep





#### HyperSep Verify AX SPE cartridges

Bed weight (mg)	Column volume (mL)	Quantity (pack)	Part number
100	1	100	60108-727
130 —	10	50	60108-767
	3	30	60108-768
200	6	50	60108-730
_	10		60108-764
300	3		60108-728
500			60108-729
500	6	30 -	60108-731
1,000			60108-732

# HyperSep Verify AX 96 fixed/removable well plates Bed weight (mg) Well volume (mL) Quantity Fixed part number 25 1 each 60307-272 60307-273





# HyperSep SPE cartridges and plates

Continued

## HyperSep Strong Cation Exchanger (SCX) SPE cartridges and plates



Comments

A strong cation exchange sorbent for extraction of charged basic compounds

#### Applications

- Isolation of cationic compounds from complex samples
- Removal of basic drugs
- Organic bases
- Nucleic acid bases, nucleotides and surfactants

Learn more at thermofisher.com/hypersep





#### HyperSep Strong Cation Exchanger (SCX) SPE cartridges

Bed weight (mg)	Column volume (mL)	Quantity (pack)	Part number
50	1	100 -	60108-420
100	ı	100 -	60108-421
200	0	50	60108-422
	3	50 -	60108-423
500 —	0		60108-520
1,000	6	30 -	60108-433
2,000	15	00	60108-716
5,000	25	–	60108-717
10,000	75		60108-718
20,000	75	10 pack	60108-857
50,000	150		60108-858

#### HyperSep Strong Cation Exchanger (SCX) 96 fixed/removable well plates **Fixed** Removable Bed weight (mg) Well volume (mL) Quantity part number part number 10 60300-585 25 60307-252 1 each 50 60307-253 60300-587 100 60300-588

# HyperSep Strong Anion Exchanger (SAX) SPE



#### Comments

Strong anion exchange sorbent for extraction of weak acids

#### **Applications**

- Isolation of anionic compounds from complex samples
- Removal of acidic food pigments
- Isolation of phenolic compounds
- Nucleic acids, nucleotides and surfactants

Learn more at thermofisher.com/hypersep





#### HyperSep Strong Anion Exchanger (SAX) SPE cartridges

Bed weight (mg)	Column volur	me (mL)	Quantity (pack)	Part number
50	4		100	60108-417
100	1		100	60108-418
200	3 -		50	60108-419
500	3		50	60108-521
500	0		30	60108-360
1,000	6		30	60108-434
2,000	15		20	60108-713
5,000	25		20	60108-714
10,000	75		10	60108-715
HyperSep Stron	g Anion Exchanger	(SAX) 96 fixe	d/removable well plate	es .
Bed weight (mg)	Well volume (mL)	Quantity	Fixed part number	Removable part number
10			_	60300-565
25		1 0000	60307-242	60300-566
50	1	1 each	60307-243	60300-567
100			_	60300-568



# HyperSep SPE cartridges and plates

# HyperSep Carboxylic Acid (WCX) SPE cartridges and plates



#### Comments

Weak cation exchange sorbent for extraction of strong bases

#### **Applications**

- Drugs and metabolites in biological fluids
- Peptides in serum, plasma or biological fluids
- · Pesticides in water, food and beverages
- Nucleic acids, nucleotides and surfactants

Learn more at thermofisher.com/hypersep



#### HyperSep Carboxylic Acid (WCX) SPE cartridges

Bed weight (mg)	Column volume (mL)	Quantity (pack)	Part number
50	1	100	60108-201
100	1	100	60108-202
200 —	3	50	60108-203
200 —	10	50	60108-207
F00	3	50	60108-204
500 —	6	30	60108-205
1,000	6	30	60108-206
2,000	15	20	60108-208
5,000	25	20 pack	60108-209

#### HyperSep Carboxylic Acid (WCX) 96 fixed/removable well plates

Bed weight (mg)	Well volume (mL)	Quantity	Fixed part number	Removable part number
10			60307-331	60300-841
25	-		60307-332	60300-842
50	- 1	1 each -	60307-333	60300-843
100	-	_	60307-334	60300-844

# HyperSep Aminopropyl (WAX) SPE cartridges and plates



#### Comments

Weak anion exchange sorbent for extraction of strong acids

#### **Applications**

- Separation of structural isomers
- Drugs and metabolites in biological fluids
- Separation of saccharides, phenols and petroleum products

Learn more at thermofisher.com/hypersep





#### HyperSep Aminopropyl (WAX) SPE cartridges

Bed weight (mg)	Column volum	ne (mL)	Quantity (pack)	Part number
50	1		100	60108-424
50	3		50	60108-429
100	1		100	60108-364
200	3		50	60108-425
500	3		50	60108-518
500	6		20	60108-519
1,000	Ö		30 -	60108-432
2,000	15		- 20	60108-738
5,000	25		- 20	60108-739
10,000	75		10	60108-740
HyperSep Amino	ppropyl (WAX) 96 fix	ked/removab		
Bed weight (mg)	Well volume (mL)	Quantity	Fixed part number	Removable part number
10			60307-291	60300-505
25	1	1 000h	60307-292	60300-506
50	I	1 1 each —	60307-293	60300-507
100			60307-294	_



# HyperSep SPE cartridges and plates

Continued

# HyperSep Florisil SPE cartridges and plates



#### Comments

Ideal for the isolation of polar compounds from non-polar matrices

#### **Applications**

- Extraction of pesticides using official methods
- · Polychlorinated biphenyls in transformer oil
- Alcohol, aldehydes, amines and drugs

Learn more at thermofisher.com/hypersep





#### HyperSep Florisil SPE cartridges

Bed weight (mg)	Column volume (mL)	Quantity (pack)	Part number
50	4	100	60108-402
100	l	100 -	60108-403
200	3	50	60108-404
500	3	50	60108-405
500 —	0	30	60108-500
1,000	6		60108-431
2,000	15	00	60108-735
5,000	25	- 20 -	60108-736
10,000	75	10	60108-737



#### Compendium:

Removing uncertainty by applying science to SPE

# HyperSep Cyano SPE cartridges and plates



#### Comments

Optimized for the retention of moderately polar compounds from non-polar matrices

#### **Applications**

- Retaining polar compounds from hexane and oils
- Reversed phase extraction of moderately polar compounds

Learn more at thermofisher.com/hypersep





#### HyperSep Cyano SPE cartridges

Bed weight (mg)	Column volume (mL)	Quantity (pack)	Part number
50	4	100	60108-746
100	,	100	60108-745
200	0	50	60108-747
500	3	50	60108-748
500 -	0	30	60108-749
1,000	6	30	60108-750
2,000	15	20	60108-751
5,000	25	20	60108-752
10,000	75	10	60108-753

HyperSep Cyano 96	HyperSep Cyano 96 fixed/removable well plates				
Bed weight (mg)	Well volume (mL)	Quantity	Fixed part number	Removable part number	
10			_	<u>60300-821</u>	
25	-	1 000b	_	60300-822	
50	-	1 each -	_	60300-823	
100	-	_	60307-304	60300-824	



# SPE manifolds and accessories

Improving your sample preparation workflow with a comprehensive range of accessories





# HyperSep manifolds and accessories

## HyperSep Positive pressure manifold



#### Comments

Improve productivity of SPE sample preparation by simultaneously processing up to 48 samples. The Thermo Scientific™ HyperSep™ Positive pressure manifold can hold 48 SPE cartridges of various sizes: 1, 3, 6, 10 and 15 mL.

Learn more at thermofisher.com/spemanifolds



Description	Part number
Positive pressure manifold with 13 mm collection rack	60104-236
Positive pressure manifold with 16 mm collection rack	60104-274
Adaptor plate for 1 mL cartridges for PP manifold	60104-265
Adaptor plate for 3 mL cartridges for PP manifold	60104-266
Adaptor plate for 6 mL cartridges for PP manifold	60104-267
Adaptor plate for 10 mL/15 mL cartridges for PP manifold	60104-271
Collection rack for 13 mm tubes	60104-268
Collection rack for 16 mm tubes	60104-269
Pre-drilled waste container	60104-270
Installation kit	60104-272
In line air filter	60104-273



# HyperSep manifolds and accessories

# HyperSep Universal vacuum manifold



#### Comments

Process your samples in SPE cartridges or 96-well plates by using the flexible Thermo Scientific™ HyperSep™ Universal vacuum manifold. The manifold is supplied with a base and vacuum gauge, flask and stopper tubing and spigots.

Learn more at thermofisher.com/spemanifolds







Universal vacuum manifold Base/gauge



Description	Part number
Universal vacuum manifold	60104-230
Glass block vacuum manifold pump, European version	60104-241
Glass block vacuum manifold pump, North American version	60104-243
24-well extraction plate	60104-284
48-well extraction plate	60104-289
24-position extraction plate plugs	60104-234
48-position extraction plate plugs	60104-235





# HyperSep manifolds and accessories

### HyperSep vacuum manifold for HyperSep 96-well plates




#### Comments

Thermo Scientific™ HyperSep™ vacuum manifolds are designed for use with HyperSep SPE columns and the HyperSep 96-well plates. The HyperSep 96-well plate is not included and available for purchase separately. Included with system:

- Base
- Lid
- · Waste collection tray

Learn more at thermofisher.com/spemanifolds







Description	Part number
Vacuum manifold for HyperSep 96-well plates	<u>60103-351</u>
Glass block vacuum manifold pump, European version	60104-241
Glass block vacuum manifold pump, North American version	60104-243
Glass block vacuum manifold pump, UK version	60104-441



### HyperSep glass block vacuum manifold




#### Comments

Thermo Scientific™ HyperSep™ glass block vacuum manifolds offer a simple way to quickly process multiple samples. The manifold's rigid lid resists warping, and permits samples to elute directly into disposable test tubes. The design allows visible inspection of the extraction process and facilitates cleaning.

Glass block, manifold lid, cover gasket, vacuum gauge and valve assembly, 24 tips, adjustable collection rack, bulkhead luer fittings, 24 plugs and manifold safety tray.

Learn more at thermofisher.com/spemanifolds







Luer-Lock plugs (60104-258)



Retaining clips for collection rack (60104-255)



Bulkhead Luer fittings (60104-256)



Collection rack (60104-251 (16 port), 60104-252 (24 port))



Vacuum gauge (60104-240)



Valve assembly (60104-261)



Tips (<u>60104-245</u>)



Manifold lid legs (60104-257)



# HyperSep manifolds and accessories



Description	Part number
16-port vacuum manifold	60104-232
24-port vacuum manifold	60104-233
Glass block vacuum pump, European version	60104-241
Glass block vacuum pump, North American version	60104-243
Replacement parts	
Vacuum gauge	60104-240
Stopcocks for 16-port glass block vacuum manifold	60104-242
Stopcocks for 24-port glass block vacuum manifold	60104-244
Teflon tips for glass block vacuum manifold	60104-245
Lid for 24-port glass block manifold	60104-248
Gasket for 16-port glass block vacuum manifold	60104-249
Gasket for 24-port glass block vacuum manifold	60104-250
Collection rack for 16-port glass block vacuum manifold	60104-251
Collection rack for 24-port glass block vacuum manifold	60104-252
Glass block for 16-port vacuum manifold	60104-253
Glass block for 24-port vacuum manifold	60104-254
Retaining clips for collection rack	60104-255
Bulkhead Luer fittings	60104-256
Manifold lid legs	60104-257
Luer-Lock plugs	60104-258
Column adaptors	60104-259
Manifold safety tray	60104-260
Vacuum gauge and valve assembly	60104-261
Collection rack posts	60104-264

# **TurboFlow and online SPE products**

# Enabling your automated online sample preparation, and effectively removing large molecules

Thermo Scientific™ TurboFlow™ columns enable automated online sample preparation in conjunction with Thermo Scientific™ Aria™, Transcend™ TLX, and Prelude™ LC-MS systems. Turboflow columns allow users to inject complex matrices such as food, plasma, urine and (other biological matrices) directly into the mass spectrometer – without prior sample pre-treatment.

- Minimize sample preparation simplifies complex sample preparation protocols
- Simplify method development uses the same method for different matrices
- Save time injects samples directly into the LC-MS system

Turboflow columns effectively remove large molecules, which are the primary interference in biological matricies. These columns are highly efficient at removing proteins based on their size, resulting in high quality data and can be used with Aria, Transcend TLX, and Prelude LC-MS systems.



# **TURBOFLOW** columns





#### Comments

Learn more at thermofisher.com/turboflow



#### TurboFlow columns compatible with Aria, Transcend TLX, and Prelude LC-MS systems

Turboriow Columns Compatible with Aria, manacend TEA, and Freidde Eo-ina Systems					
Description	1.0 x 50 mm	0.5 x 50 mm			
TurboFlow Cyclone column	CH-952434	CH-953288			
TurboFlow Cyclone-P column	CH-95260	CH-953289			
TurboFlow Cyclone MAX column	CH-952979	CH-953286			
TurboFlow Cyclone MCX column	CH-952813	CH-953287			
TurboFlow Cyclone MCX-2 column	CH-953456	CH-953457			
TurboFlow Cyclone C18 column	CH-953244	CH-953280			
TurboFlow Cyclone C18-P column	CH-953275	CH-953281			
TurboFlow Cyclone C8 column	CH-953276	CH-953282			
TurboFlow Cyclone C2 column	CH-953279	CH-953285			
TurboFlow Cyclone Fluoro column	CH-953277	CH-953283			



# HyperSep online SPE products





#### Comments

Retain specific analytes in a sample matrix when used with an appropriate HPLC column

- Effective removal of contaminants such as proteins from samples
- Compatible with conventional HPLC systems
- Fast and effective clean-up and concentration of target compounds

Learn more at thermofisher.com/spemanifolds



#### HyperSep Javelin direct-connect online SPE columns

Alternative and a second a second and a second a second and a second a second and a second and a second and a								
ID (mm)	Length (mm)	Retain PEP	Retain CX	Retain AX	Hypercarb			
2.1	10	60310-201	60310-301	60310-401	60310-501			
3.0	– 10	60310-202	60310-302	60310-402	60310-502			
HyperSep Un	HyperSep UniGuard direct-connect online SPE cartridges							
ID (mm)	Length (mm)	Retain PEP	Retain CX	Retain AX	Hypercarb			
2.1	- 10	60311-201	60311-301	60311-401	60311-501			
3.0	- 10	60311-202	60311-302	60311-402	60311-502			
HyperSep HP	LC columns for o	nline SPE produc	ots					
ID (mm)	Length (mm)	Retain PEP	Retain CX	Retain AX	Hypercarb			
2.1	- 20	60312-201	60312-301	60312-401	60312-501			
3.0	20 –	60312-202	60312-302	60312-402	60312-502			



# **QuEChERS** products

# Simple, proven, sample extraction and clean-up

Fast, easy, and cost-effective, QuEChERS is a robust, reproducible approach for extracting and cleaning up pesticides and other low-level contaminants in complex matrices. It is often used as a sample preparation step prior to GC-MS or LC-MS analysis, and can be automated for higher throughput.



# **QuEChERS** products



Originally developed in 2003 for the determination of multiple pesticide residues in food, QuEChERS applications have evolved to include:

- Pesticide residues
- Veterinary drug residues





# QuEChERS products



# Pre-packaged, ready-weighed kits make QuEChERS easier and more convenient

Thermo Scientific™ QuEChERS kits give you reproducible results and excellent recoveries for a wide variety of analytes, and save time and money, too. Pre-packaged, ready-weighed salts, solid-phase extraction (SPE) sorbents and buffers streamline your workflow, and minimize the potential for error.


Kits are available in several formats to meet all your application requirements. Depending on your analytes of interest, your sample matrix, and your preferred method—Original, AOAC, or EN—you can choose the appropriate volume option, and select the right combination of salts, sorbents, and consumables.





#### Comments

Learn more at thermofisher.com/quechers



#### Video:

An introduction to the pesticide explorer collection



#### Brochure:

QuEChERS solutions in all your favorite flavors





Three flavors of QuEChERS
Kits and products to support them all

Whichever QuEChERS method you're using, we've got you covered

#### **Original**

(Anastassiades et al, 2003): developed for non-base-sensitive compounds, using sodium chloride to reduce polar interferences and enhance extraction

#### **AOAC**

(AOAC 2007.01):

uses sodium acetate as a buffer instead of sodium chloride and is compatible with base-sensitive compounds

## European

(EN 15662):

similar to the AOAC method, but uses sodium chloride to minimize polar interferences, and sodium citrate dihydrate and disodium citrate sesquihydrate instead of sodium acetate







**QuEChERS** workflow

1. HOMOGENIZE/GRIND

Grinding

10-15 g subsample



#### 2. EXTRACT

Spike with pesticides

Add solvent; mix/vortex for 30 seconds

Add salts

Shake

Add internal standard

Centrifuge

Aliquot of supernatant

The QuEChERS workflow is typically a four-step process: sample homogenization, extraction with salts, followed by SPE clean-up, and

analysis by GC-MS or LC-MS. While the basic procedure is more or less

standardized, there are an increasing number of chemistry variations

to meet different application requirements.



#### 3. CLEAN-UP

Add sorbents and salt

Shake

Centrifuge

Aliquot of supernatant

#### 4. ANALYZE

Injection (GC-MS or LC-MS)

Analytical report





# Original method kits



#### Comments

**Application note:** Validated method for the analysis of lipophilic marine biotoxins in bivalves by liquid chromatography

**Application note:** Rapid analysis of fipronil and fipronil sulfone in eggs by liquid chromatography and triple quadrupole mass spectrometry

**Application note:** Determination of multiple mycotoxins in grain using a QuEChERS sample preparation approach and LC-MS/MS detection

Learn more at thermofisher.com/quechers



#### Original method extraction kits\*

		Description	Capacity	Quantity	Part number
Extract		Original extraction kit  Extraction salts (in pouch): 4 g MgSO <sub>4</sub> , 1 g NaCl  50 mL tubes (empty)  Ceramic homogenizers	10 g samples	50/PK	S1-10-ORIG-CH-KIT
	The second secon	Original extraction kit  Extraction salts (in pouch): 4 g MgSO <sub>4</sub> , 1 g NaCl  50 mL tubes (empty)	10 g samples	50/PK	S1-10-ORIG-KIT
		Original extraction kit • Extraction salts (in pouch): 4 g MgSO <sub>4</sub> , 1 g NaCl	10 g samples	50/PK	S1-10-ORIG-POT

<sup>\*</sup>Original method extraction kits are also available in 15 g sample capacity.

#### Bulk ceramic homogenizers - all methods

		Description	Quantity	Part number
'Grind	99	Ceramic homogenizers for 2 mL tubes	100/PK	60106-CH-2
Homogenize/Grind		Ceramic homogenizers for 15 mL tubes	100/PK	60106-CH-15
Ĩ		Ceramic homogenizers for 50 mL tubes	100/PK	60106-CH-50



### **AOAC** method kits



#### Comments

Application note: Trace-level quantitation of pesticide residues in

 ${\it red chili powder using LC-(HESI)-MS/MS}\\$ 

Application note: Trace level quantitation of pesticide residues in

fresh fruits using LC-MS/MS

Learn more at thermofisher.com/quechers



#### **AOAC** method extraction kits

		Description	Capacity	Quantity	Part number
Extract	Production and their sent and	<ul> <li>AOAC extraction kit</li> <li>Extraction salts (in pouches): 6 g MgSO<sub>4</sub>,</li> <li>1.5 g NaOAc</li> <li>50 mL tubes (empty)</li> <li>Ceramic homogenizers</li> </ul>	15 g samples	50/PK	S1-15-AOAC-CH-KIT
		<ul> <li>AOAC extraction kit</li> <li>Extraction salts (in pouches): 6 g MgSO<sub>4</sub>,</li> <li>1.5 g NaOAc</li> <li>50 mL tubes (empty)</li> </ul>	15 g samples	50/PK	S1-15-AOAC-KIT
	Per annual control con	AOAC extraction kit • Extraction salts (in pouches): 6 g MgSO <sub>4</sub> , 1.5 g NaOAc	15 g samples	50/PK	S1-15-AOAC-POT





# **AOAC** method kits

Continued



#### AOAC method clean-up kits

707	o memou clean-up kits		
	Description	Quantity	Part number
	General fruits and vegetables		
	AOAC clean-up kit, prefilled 2 mL tubes with 50 mg PSA, 150 mg MgSO <sub>4</sub>		S2-2-GFV-AOAC-KIT
	AOAC clean-up kit, prefilled 15 mL tubes with 400 mg PSA, 1200 mg MgSO $_4$	50/PK	S2-15-GFV-AOAC-KIT
	Pigmented fruits and vegetables		
	AOAC clean-up kit, prefilled 2 mL tubes with 50 mg PSA, 50 mg GCB, 150 mg MgSO $_{ m 4}$	100/PK	S2-2-P-AOAC-KIT
	AOAC clean-up kit, prefilled 15 mL tubes with 400 mg PSA, 400 mg C18, 1200 mg MgSO $_4$	50/PK	S2-15-P-AOAC-KIT
	Fruits and vegetables with fats and waxes		
	AOAC clean-up kit, prefilled 2 mL tubes with 50 mg PSA, 50 mg C18, 150 mg MgSO <sub>4</sub>	100/PK	S2-2-FW-AOAC-KIT
Clean-up	AOAC clean-up kit, prefilled 15 mL tubes with 400 mg PSA, 400 mg C18, 1200 mg MgSO $_4$	50/PK	S2-15-FW-AOAC-KIT
ၓၱ	Fruits and vegetables with pigments and fats		
	AOAC clean-up kit, prefilled 2 mL tubes with 50 mg PSA, 50 mg C18, 50 mg GCB, 150 mg MgSO₄	100/PK	S2-2-PF-AOAC-KIT
	AOAC clean-up kit, prefilled 15 mL tubes with 400 mg PSA, 400 mg C18, 400 mg GCB, 1200 mg MgSO $_4$	50/PK	S2-15-PF-AOAC-KIT
	All food types		
	AOAC clean-up kit, prefilled 2 mL tubes with 50 mg PSA, 50 mg C18, 7.5 mg GCB, 150 mg MgSO <sub>4</sub>	100/PK	S2-2-ALL-AOAC-KIT
	AOAC clean-up kit, prefilled 15 mL tubes with 400 mg PSA, 400 mg C18, 45 mg GCB, 1200 mg MgSO <sub>4</sub>	50/PK	S2-15-ALL-AOAC-KIT
	Other foods		
	AOAC clean-up kit, prefilled 2 mL tubes with 25 mg C18, 150 mg MgSO $_{ m 4}$	100/PK	S2-2-OTH-AOAC-KIT
	AOAC clean-up kit, prefilled 15 mL tubes with 150 mg C18, 900 mg MgSO $_{ m 4}$	50/PK	S2-15-OTH-AOAC-KIT







#### **EN** method kits



#### Comments

**Application note:** Simultaneous screening and quantification of pesticide residues in potatoe using GC-Orbitrap MS

**Application note:** Pesticide residues screening and quantitation analysis in olive oil using an Orbitrap Exploris 240 HRMS

Application note: Large-scale screening and quantitation of pesticide

residues in milk using GC-(EI)-MS/MS

Learn more at thermofisher.com/quechers

#### **EN** method extraction kits

		Description	Capacity	Quantity	Part number
	Permanent control cont	<ul> <li>EN extraction kit</li> <li>Extraction salts (in pouches): 4 g MgSO<sub>4</sub>, 1 g NaCl, 0.5 g disodium hydrogencitrate sesquihydrate, 1 g trisodium citrate dihydrate</li> <li>50 mL tubes (empty)</li> <li>Ceramic homogenizers</li> </ul>	10 g samples	50/PK	S1-10-EN-CH-KIT
Extract	The state of the s	EN extraction kit  Extraction salts (in pouches):  4 g MgSO <sub>4</sub> , 1 g NaCl,  0.5 g disodium  hydrogencitrate  sesquihydrate,  1 g trisodium citrate dihydrate  50 mL tubes (empty)	10 g samples	50/PK	<u>S1-10-EN-KIT</u>
	Property of the Control of the Contr	EN extraction kit  • Extraction salts (in pouches): 4 g MgSO₄, 1 g NaCl, 0.5 g disodium hydrogencitrate sesquihydrate, 1 g trisodium citrate dihydrate	10 g samples	50/PK	<u>S1-10-EN-POT</u>





#### **EN** method kits

Continued



#### EN method clean-up kits

	Description	Quantity	Part number
	General fruits and vegetables		
	EN clean-up kit, prefilled 2 mL tubes with 150 mg MgSO $_4$ , 25 mg PSA	100/PK	S2-2-GFV-EN-KIT
	EN clean-up kit, prefilled 15 mL tubes with 900 mg MgSO <sub>4</sub> , 150 mg PSA	50/PK	S2-15-GFV-EN-KIT
	Pigmented fruits and vegetables		
•	EN clean-up kit, prefilled 2 mL tubes with 150 mg MgSO $_4$ , 25 mg PSA, 2.5 mg GCB	100/PK	S2-2-P-EN-KIT
Clean-up	EN clean-up kit, prefilled 15 mL tubes with 900 mg MgSO <sub>4</sub> , 150 mg PSA, 15 mg GCB	50/PK	<u>S2-15-P-EN-KIT</u>
ర	Highly pigmented fruits and vegetables		
	EN clean-up kit, prefilled 2 mL tubes with 150 mg MgSO <sub>4</sub> , 25 mg PSA, 7.5 mg GCB	100/PK	S2-2-HP-EN-KIT
	EN clean-up kit, prefilled 15 mL tubes with 900 mg MgSO <sub>4</sub> , 150 mg PSA, 45 mg GCB	50/PK	S2-15-HP-EN-KIT
	Fruits and vegetables with fats and waxes		
	EN clean-up kit, prefilled 2 mL tubes with 150 mg MgSO $_4$ , 25 mg PSA, 25 mg C18	100/PK	S2-2-FW-EN-KIT
	EN clean-up kit, prefilled 15 mL tubes with 900 mg MgSO₄, 150 mg PSA, 150 mg C18	50/PK	S2-15-FW-EN-KIT

#### What is the purpose of the chemicals?

- MgSO<sub>4</sub>: removes residual water, and induces phase separation between water content in sample and acetonitrile layer
- NaCl: removes residual water, and induces phase separation between water content in sample and acetonitrile layer
- NaOAc: buffers the sample to stabilize pH
- **Disodium hydrogencitrate sesquihydrate:** buffers the sample to stabilize pH
- Trisodium citrate dihydrate: buffers the sample to stabilize pH
- PSA: removes free fatty acids and other acidic co-extractives
- C18: removes fats, sterols, and other non-polar interferences from sample
- GCB: removes pigment (not recommended for use with planar pesticides)





# Automated micro Solid-Phase extraction (µSPE) products

Achieve reliable and high-throughput analysis by automating cleanup of QuEChERS extracts using the cartridge based Thermo Scientific™ micro Solid-Phase extraction (µSPE) products. The QuEChERS sample preparation method is used to extract pesticides and organic contaminants from

food matrices with subsequent analysis by GC or liquid chromatography-mass spectrometry (LC-MS). This µSPE capability, which is available for the Thermo Scientific™ TriPlus™ RSH Autosampler and LC systems.



# µSPE QuEChERS blend





#### Comments

- Replaces the manual dispersive SPE (dSPE) procedure
- Enables reliable and high-throughput extract cleanup
- Is suitable for a wide variety of food matrices, even those with high lipid contents
- Offers a unified method for GC or LC-MS analysis of hundreds of pesticides and organic contaminants
- Enables scale down of sample volume and solvent usage

 $\label{eq:Application note: Multi-pesticide residues analyses of QuEChERS extracts using an automated online $\mu$SPE clean-up coupled to LC-MS/MS$ 

Learn more at thermofisher.com/automatedspe



#### For GC and LC-MS analysis

Description	Material	Unit size	Part number
GC µSPE Cartridge	μSPE QuEChERS Blend for GC, 45 mg (MgSO <sub>4</sub> , PSA, C18EC, Carbon)	100	60101-45GC
LC µSPE Cartridge	μSPE QuEChERS Blend for LC, 30 mg (C18, Z-Sep, CarbonX)	108 —	60101-30LC



#### Webinar:

Automated online µSPE cartridge clean-up of QuEChERS extracts before LC-MS/MS and GC-MS/MS analysis of pesticides in foods

# Syringes and syringe filters Providing high quality filtration solutions

Choose from a variety of syringe filter sizes, membranes and housings for a wide range of laboratory applications.

#### High quality filtration

Low extractable membranes and solvent-resistant housing

#### Titan3 color coded ring

For easy selection of correct membrane and pore size

#### High burst pressures

For enhanced robustness in sample processing



# Syringes and syringe filters



# Thermo Scientific<sup>™</sup> Titan3<sup>™</sup> syringe filters



#### Comments

High performance HPLC syringe filters

- · Low extractable membranes and housing
- HPLC performance tested
- Color coding for easy selection of the correct membrane and pore size
- Enhanced Luer Lock inlet which prevents leakage
- Most 30 mm devices are provided with a 1mm boro-silicate glass pre-filter.
   This is of benefit for high solids samples with larger size particulates
- Integral ring provides greater strength to the housing preventing leakage and bursting
- 30 mm products pressure rated to 120 psi
- Packed in reusable rigid transparent color coded containers

Learn more at thermofisher.com/syringefilters





# Syringes and syringe filters


# Titan3 syringe filters

Continued



#### Titan3 nylon syringe filters

Diameter (mm)	Pore size (µm)	Pre-filter	Quantity (pack)	Part number	Applications
4	0.2		100	42204-NN	
4	0.45	- N.I.	100 -	44504-NN	
47	0.2	- No		42213-NN	HPLC and organic solvent sample
17	0.45	-	200 -	44513-NN	<ul><li>preparation and clean up</li><li>Dissolution sample analysis</li></ul>
	0.2	\/		42225-NN	General sample preparation prior to
	0.45	Yes	-	44525-NN	<ul><li>analytical analysis</li><li>Mixed sample matrix of aqueous o</li></ul>
30	0.45		100	44526-NN	organic dissolved analytes
	1.5	No	-	41225-NN	
	5			45025-NN	
Titan3 PTF	E (hydropho	bic) syringe	filters		
4	0.2		100	42204-NP	Filtration of aggressive organic,
4	0.45	No -	100	44504-NP	highly basic or hot solutions, transducer protectors
17	0.2	-	200	42213-NP	Filter aqueous solutions after
17	0.45			44513-NP	prewetting with an alcohol  Note: PTFE hydrophobic membranes require
	0.2	- Yes	100	42225-NP	pre-treatment with alcohol before being
30	0.45			44525-NP	suitable for aqueous or high aqueous/organic samples. Do not use directly with aqueous
	1.0	No		41025-NP	solutions.
Titan3 PTF	E (hydrophili	ic) syringe fil	lters		
17	0.2	-	200 -	42213-NPL	Filtration of aggressive organic, highly basic or hot solutions,
.,	0.45	No		44513-NPL	without the need pre-wet membrane
30	0.2		100	42225-NPL	<ul> <li>Filter aqueous solutions without prewetting with an alcohol</li> </ul>
Titan3 PVD	F syringe filt	ters			
4	0.2	- No	100 -	42204-PV	
4	0.45	INO	100	44504-PV	_
17	0.2	Yes	- 200 -	42213-PV	General biological filtration     Filtration of complex where bight
17	0.45	No	200	44513-PV	Filtration of samples where high protein recovery is desired
20	0.2	Yes	1000	42225-PV	_
30	0.45	No	1000 -	44525-PV	



# Titan3 syringe filters

Continued



Diameter (mm)	Pore size (µm)	Pre-filter	Quantity (pack)	Part number	Applications
	0.2			52204-RC	
4	0.45	No	0 100	54504-RC	
47	0.2	Yes	000	52213-RC	<ul> <li>Low non-specific binding applications</li> </ul>
17	0.45	No	200 -	54513-RC	Tissue culture media filtration and general biological sample filtration.
30	0.2	Yes	100 -	52225-RC	— general biological sample ilitratic
30	0.45	No	100 -	54525-RC	
itan3 PES	(polyethers)	ulfone) syrin	ge filters		
17	0.2	No	200 -	42213-PS	— • Ion chromatography
17	0.45	INO	200	44513-PS	Tissue culture filtration, filtration
30	0.2	Yes	- 100 -	42225-PS	proteins and nucleic acids
30	0.45	No	100	44525-PS	High-temperature liquids
itan3 GMF	glass Micr	oFiber) syrir	nge filters		
	0.7		100	40725-GM	
30	1.2	No		41225-GM	<ul><li>Dissolution testing</li><li>General filtration</li></ul>
	3.1			42725-GM	
itan3 poly	propylene sy	ringe filters			
17	0.2		200 -	42213-PP	
17	0.45	No	200 -	44513-PP	Filtration of biological samples
30	0.2	No	100 -	42225-PP	<ul><li>Filtration of aggressive organic solutions</li></ul>
30	0.45		100	44525-PP	
itan3 cellu	lose acetate	e syringe filt	ers		
4	0.2			42204-CA	
17	0.2		-	42213-CA	_
17	0.45	No 100	100	44513-CA	<ul> <li>Tissue culture media filtration,</li> <li>sensitive biological samples</li> </ul>
20	0.2		-	42225-CA	_
30	0.45		-	44525-CA	





# Syringes and syringe filters Continued

#### Continuou

# Thermo Scientific™ Titan2™ syringe filters



#### Comments

HPLC perforce syringe filters

- Low extractable membranes and housing
- HPLC performance tested
- Plain polypropylene housing
- 30 mm products pressure rated to 100psi
- Enhanced Luer Lock inlet which prevents leakage


Learn more at thermofisher.com/syringefilters





Target2 nylon syringe filters

Diameter (mm)	Pore size (µm)	Pre-filter	Quantity (pack)	Part number	Applications
4	0.2			F2504-2	
4	0.45			<u>F2504-1</u>	
17	0.2	No		F2513-2	_
17	0.45			F2513-1	
	0.2		- 100	F2500-2	General laboratory filtration
	0.2	Yes	100	F2502-2	Filtration for most HPLC samples
00	0.45	No		F2500-1	_
30	0.45	Yes		F2502-1	_
	1.5	NIa		F2500-12	_
	5.0	No		F2500-50	
Target2 PT	FE (hydropho	obic) syringe	e filters		
4	0.2	- - - No -	100	F2504-4	Filtration of aggressive organic,
4	0.45			F2504-3	highly basic or hot solutions,
17	0.2			F2513-4	<ul><li>transducer protectors</li><li>Filter aqueous solutions after</li></ul>
17	0.45			F2513-3	prewetting with an alcohol
	0.2			F2500-4	Note: PTFE hydrophobic membranes require
00	0.45			F2500-3	pre-treatment with alcohol before being suitable for aqueous or high aqueous/organic
30	0.45	Yes		F2502-3	samples. Do not use directly with aqueous
	1.0	No	-	F2500-13	solutions
Target2 PV	DF syringe fi	Iters			
4	0.2			F2504-6	
4	0.45			F2504-5	_
17	0.2	Na	100	F2513-6	General biological filtration
17	0.45	No	100	F2513-5	<ul> <li>Filtration of samples where high</li> <li>protein recovery is desired</li> </ul>
00	0.2			F2500-6	
30	0.45		-	F2500-5	_



# Titan2<sup>™</sup> syringe filters

Continued



Target2 regenerated cellulose syringe filters

Target2 regenerated cellulose syringe filters							
Diameter (mm)	Pore size (µm)	Pre-filter	Quantity (pack)	Part number	Applications		
4 -	0.2	- - No -	100 pack	F2504-8			
	0.45			F2504-7			
17 -	0.2			F2513-8	<ul> <li>Low non-specific binding applications</li> </ul>		
	0.45			F2513-7	Tissue culture media filtration and general biological sample filtration		
	0.2			F2500-8	general biological sample littration		
30	0.45			F2500-7			
Target2 PE	S (polyethers	sulfone) syri	nge filters				
17	0.2			F2513-17	<ul><li>– • Ion chromatography</li></ul>		
17	0.45	No	100	F2513-14	Tissue culture filtration, filtration of		
20	0.2	No No	100 pack	F2500-17	proteins and nucleic acids		
30	0.45			F2500-14	<ul> <li>High-temperature liquids</li> </ul>		
Target2 GN	IF (glass Mic	croFiber) syr	inge filters				
	0.7	- No	100 pack	F2500-18			
30	1.2			F2500-19	<ul><li>Dissolution testing</li><li>General filtration</li></ul>		
	3.1			F2500-20			
Target2 pol	ypropylene :	syringe filter	'S				
4	0.2			F2504-10			
4	0.45			F2504-9	_		
	0.2	N.I.		F2513-10	<ul><li>Filtration of biological samples</li></ul>		
17	0.45	No No	100 pack	F2513-9	Filtration of aggressive organic		
30	0.2		_	F2500-10	solutions		
30 -	0.45			F2500-9	_		
		Yes		F2502-9	_		
Target2 cellulose acetate syringe filters							
4	0.2			F2504-16			
4 -	0.45			F2504-15	_		
	0.2		100 - - -	No 100	F2513-16	Tissue culture media filtration,	
17 -	0.45	No No			NO 100	F2513-15	sensitive biological samples
30 -	0.2				F2500-16	_	
	0.45			F2500-15	_		



# Syringes and syringe filters

Thermo Scientific<sup>™</sup> Choice syringe filters



#### Comments

Economic, high-quality filtration products

- Use to remove particles and microorganisms in the sample preparation process, enabling to provide consistent and reliable experimental results
- Available in a range of membrane types, pore sizes and dimensions to meet application requirements
- Use in combination with Thermo Scientific<sup>™</sup> all-plastic disposable syringes

#### **Applications**

HPLC and organic solvent sample preparation and clean up

- Dissolution sample analysis
- General sample preparation prior to analytical analysis
- Mixed sample matrix of aqueous or organic dissolved analytes

Learn more at thermofisher.com/syringefilters



#### Choice nylon syringe filters

Diameter (mm)	Pore size (µm)	Pre-filter	Quantity	Part number	
13	0.2	No		CH2213-NN	
	0.45		100 pook	CH2225-NN	
25	0.2		100 pack -	CH4513-NN	
20	0.45			CH4525-NN	
Choice PTFE (hydrophilic) syringe filters					
13	0.2	No		CH2213-NPL	
13	0.45		100 paak	CH4513-NPL	
25	0.2		100 pack –	CH2225-NPL	
	0.45			CH4525-NPL	
Choice PTFE (hydrophobic) syringe filters					
10	0.2	No		CH2213-NP	
13	0.45		100 pools	CH4513-NP	
25	0.2		100 pack —	CH2225-NP	
	0.45			CH4525-NP	



# **Choice syringe filters**

Continued



Choice regenerated cellulose syringe filters

Diameter	Pore size	Pre-filter	Quantity	Part number	
(mm)	(µm)		(pack)		
13	0.2	No	_	<u>CH2213-RC</u>	
	0.45		100 -	CH4513-RC	
25	0.2			CH2225-RC	
	0.45			CH4525-RC	
Choice polypropylene (PP) syringe filters					
13	0.2		_	CH2213-PP	
10	0.45	No	100 -	CH4513-PP	
0.E	0.2	INO	100	CH2225-PP	
25	0.45		-	CH4525-PP	
Choice PVDF (hydrophilic) syringe filters					
10	0.2			CH2213-PV	
13	0.45		-	CH4513-PV	
0.5	0.2	No	100 -	CH2225-PV	
25	0.45			CH4525-PV	
Choice PVDF (hydrophobic) syringe filters					
4.0	0.2	No	- 100 - -	CH2213-PVH	
13	0.45			CH4513-PVH	
	0.2			CH2225-PVH	
25	0.45			CH4525-PVH	
Choice cel	lulose aceta	te (CA) syrin	ge filters		
	0.2		100 -	CH2213-CA	
13	0.45	No		CH4513-CA	
	0.2			CH2225-CA	
25	0.45			CH4525-CA	
Choice PE	S (polyethers	sulfone) syri	nge filters		
	0.2			CH2213-PES	
13	0.45		-	CH4513-PES	
25 -	0.2	No	100	CH2225-PES	
	0.45		_	CH4525-PES	
				311111111111	



# Syringes and syringe filters Continued

## All-plastic disposable syringes



#### Comments

Disposable syringes with polyethylene barrels and polypropylene plungers; use for all syringe filter applications

- Two-part, all-plastic construction eliminates the need for rubber or synthetic plunger gaskets
- No silicone or oil lubricant is required in the barrel
- Choose Luer-Slip or Luer Lock syringes, in capacities ranging from 1 to 50 mL



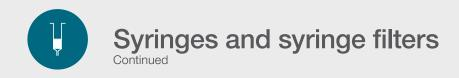




#### Luer-slip syringes

Capacity (mL)	Quantity (pack)	Part number
1		<u>\$7510-1</u>
3		<u>\$7510-3</u>
5	100	<u>\$7510-5</u>
10	-	<u>\$7510-10</u>
20		<u>\$7510-20</u>
Luer-lock syringes		
3		<u>\$7515-3</u>
5	- 100 -	<u>\$7515-5</u>
10		<u>\$7515-10</u>
20		<u>\$7515-20</u>





# 750 µL micro-centrifugal filters, non-sterile



#### Comments

- Filter volumes as low as 50  $\mu L$  up to 750  $\mu L$  with low hold-up volume
- Use with any laboratory microcentrifuge
- Virgin polypropylene filter housing with tapered 2 mL, capped receiver tube
- 10,000 x G maximum centrifugal force

Learn more at thermofisher.com/syringefilters





#### 750 µL micro-centrifugal filters, non-sterile

Material	Pore size (µm)	Quantity (pack)	Part number
Cellulose acetate	0.2		<u>F2517-1</u>
Cellulose acetate	0.45		F2517-2
Nylon	0.2	_	<u>F2517-3</u>
Nylon	0.45	. 100	<u>F2517-4</u>
PVDF	0.2		<u>F2517-5</u>
PVDF	0.45		<u>F2517-6</u>
Regenerated cellulose	0.2		F2517-7
Regenerated cellulose	0.45		<u>F2517-8</u>
PTFE	0.2		F2517-9
PTFE	0.45		F2517-10





# Syringes and syringe filters Continued

## 2 mL centrifugal filters, non-sterile



#### Comments

- Filter sample volumes up to 2 mL
- Virgin polypropylene filter housing with tapered 5 mL, capped receiver tube
- Use with benchtop or floor model centrifuges
- 5,000 x G maximum centrifugal force

Learn more at thermofisher.com/syringefilters





#### 2 mL centrifugal filters, non-sterile

Material	Pore size (μm)	Quantity (pack)	Part number
Cellulose acetate	0.2		F2520-1
Cellulose acetate	0.45	_	F2520-2
Nylon	0.2	25 -	<u>F2520-3</u>
Nylon	0.45		<u>F2520-4</u>
PVDF	0.2		<u>F2520-5</u>
PVDF	0.45		<u>F2520-6</u>
PTFE	0.2		F2520-7
PTFE	0.45		F2520-8



# 25 mL centrifugal filters, non-sterile



#### Comments

- Filter sample volumes up to 25 mL
- Virgin polypropylene filter housing with conical receiver
- Use with benchtop or floor model centrifuges
- 2,500 x G maximum centrifugal force

Learn more at thermofisher.com/syringefilters





#### 25 mL centrifugal filters, non-sterile

Material	Pore size (µm)	Quantity (pack)	Part number
Cellulose acetate	0.2		F2519-1
Cellulose acetate	0.45	- 50 -	F2519-2
Nylon	0.2		<u>F2519-3</u>
Nylon	0.45		F2519-4
PVDF	0.2		<u>F2519-5</u>
PVDF	0.45	_	F2519-6



Compendium: SMART Digest peptide mapping and quantitation



In this webinar series, four new technologies will be demonstrated that dramatically improve upon established mapping workflows

and help increase confidence in biopharma peptide mapping.

**SMART** Digest webinar series



Brochure: Your samples, powered by KingFisher instruments. Automated sample preparation for DNA, RNA, protein, or cells.



**Application note:** High-precision, automated peptide mapping of proteins



Brochure:
Protein digestion
for peptide mapping
and quantitation



Compendium:
Removing uncertainty by applying science to SPE



Webinar:

Automated online µSPE cartridge clean-up of QuEChERS extracts before LC-MS/MS and GC-MS/MS analysis of pesticides in foods



Brochure:
QuEChERS solutions
in all your favorite
flavors



#### Expect reproducible results with sample prep, columns and vials

















Don't see what you need? We would be happy to discuss your specific requirements. Please contact your local sales representative for custom orders.



Learn more at thermofisher.com/chromatographyconsumables

For Research Use Only. Not for use in diagnostic procedures. © 2022 Thermo Fisher Scientific Inc. All rights reserved. All trademarks are the property of Thermo Fisher Scientific and its subsidiaries unless otherwise specified. All other trademarks are the property of their respective manufacturers. This information is presented as an example of the capabilities of Thermo Fisher Scientific products. It is not intended to encourage use of these products in any manners that might infringe the intellectual property rights of others. Specifications, terms and pricing are subject to change. Not all products are available in all locations. Please consult your local sales representatives for details. BR21443-SP-EN 1222

